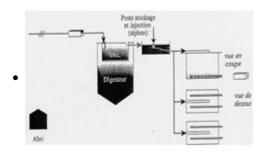




Table of contents

- 1) What is involved?
- 2) Who use or recommends this means?
- 3) Why?
- 4) Who is primarily concerned?
- 5) What does this process involve? How is it used?
 - o a) Process on the scale of a treatment plant

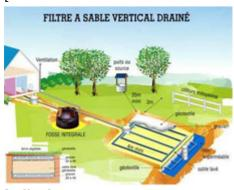


1) Operating principle of a filtering mass 🗗



2) Filtering mass of the Mazens plant

• [



[Ville de

Molay Littry->http://www.ville-molay-littry.fr/lacommune/pages/lacommunelien_fichiers/filtresable.htm] = ->#Ville-de-Molay-Littry]

- o b) Process on a the scale of a family
- 6) Special difficulties and precautions to be taken, if any
- 7) Main advantages and drawbacks
 - o a) Advantages
 - b) Disadvantages
- 8) Cost
- 9) Where to obtain further information

1) What is involved?

Treatment via "filtering mass" is a form of biological treatment of wastewater by bacteria for which the biotope is sand.

This technology can be used for the purification of wastewater in terms of an inexpensive secondary

treatment at the outlet of a conventional treatment plant before discharge into the environment as well as on a community scale of a village or a section of town or even a family.

2) Who use or recommends this means?

In France, this secondary treatment method for wastewater is used in several towns and is validated by the public authorities.

3) Why?

This treatment technology is an interesting solution in particular when the geographical context complicates the discharge of wastewater into the environment. Its cost in terms of energy is very low and the cost to maintain it is much less than that of plants operating with activated sludge.

4) Who is primarily concerned?

This treatment method is especially indicated in certain geographical contexts such as **zones without an outlet, coastal fringe and alluvial plains**. In the first case, the limestone subsoils in certain zones prevent the towns that do not have a permanent stream to discharge the wastewater. Yet water treated par infiltration-percolation makes it possible to preserve the quality of the groundwater reserves. With regards to the coastal fringe, wastewater is received by the water table of the dune area, as the sand from the dunes is a favourable medium for purification. For alluvial plains, this treatment par infiltration makes it possible to avoid discharging wastewater after treatment into bathing water.

This method can make it possible to finish treating wastewater in communities of communes or communes ranging up to 2000 inhabitant equivalents.

5) What does this process involve? How is it used?

a) Process on the scale of a treatment plant

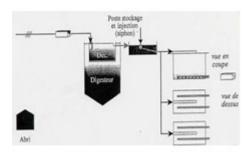
This treatment is organised into **3 surface masses** making it possible to accommodate 0.5m2 per inhabitant equivalent in order to be able to alternate diverse phases.

The secondary treatment accomplished by the filtering mass must satisfy 3 objectives :

- **Elimination of suspended matter**: this is carried out thanks to the primary treatment from which water is coming (most often via decantation) and via physical filtering when passing through the mass of sand.

A surface layer of sludge is formed on the filtering mass which is degraded during the drying phases. The drying phases are alternated with operation phases for each mass (of an average duration between 3 days and one week).

- Oxidation of organic and nitrogenous matter: this function is provided by aerobic bacteria that have as a substrate the sand of the mass. These bacteria oxidise the organic matter into mineral matter. It is important that the mass contain enough oxygen so that the bacteria can correctly fulfil their function. As such, care must be taken to not submerge the masses in water too long (which is why an alternation between several masses is indispensable). In addition, the wastewater must be properly distributed over the beds of masses. This is accomplished via a rhythmic supply which also makes it possible to stimulate the re-oxygenation of the mass. Indeed, the air is sucked at the same time as the water infiltrates into the mass.
- **Disinfection**: in order to eliminate the microorganisms present in wastewater, the combination of the properties of the mass is important. Mechanical filtering via sand, microbial degradation via bacteria allow for this. **The thicker the filter is, the higher the quality of the resulting water**. Removal of the water filtered as such is then done either through percolation towards the water table, or via drainage towards a stream.

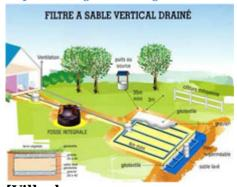


1) Operating principle of a filtering mass



2) Filtering mass of the Mazens plant

- 1) http://www.cg24.fr/modules.php?name...
- 2) http://www.grand-albigeois.fr/1-662...



Molay Littry->http://www.ville-molay-littry.fr/lacommune/pages/lacommunelien_fichiers/filtresable.html

b) Process on a the scale of a family

The principle is identical. The pre-treatment and the primary treatment are replaced with the presence of an all-water septic tank in which a form of decantation is produced. The water is then **carried to the filtering mass by rigid or flexible drains and passes through a bed of washed limestone sand**. It is then purified according to the same principle as in a treatment plant thanks to bacteria. At the outlet of the filter the water is, according to the nature of the ground, either infiltrated directly, or is drained and carried to the outside environment or a well. **Care must be taken to avoid contaminating** the ground and for this comply with a certain number of preventive measures, in particular in terms of **minimum distances of the surrounding installations**.

For more information on the subject, refer to the standards that are in effect in the country of the location. The figures on the diagram above provide an order of magnitude to comply with in order to prevent pollution and nuisance. The minimum surface area for the filter bed is 20 m2 (for a maximum of 4 main rooms in the dwelling).

6) Special difficulties and precautions to be taken, if any

Regardless of the type of facility under consideration, special attention must be given to the geological context in which the latter is done. Easy access to the manholes must be provided at all times in order to be able to monitor the facility and maintain the latter easily and on a regular basis.

7) Main advantages and drawbacks

a) Advantages

Maintenance costs are low in technical terms (qualified labour is however necessary)

Very low energy cost (simply to ensure a regular supply for the masses)
Allows for adapted solutions in particular for geological locations where sanitation is difficult.

b) Disadvantages

Relatively high investment cost

Requires regular maintenance by qualified personnel (for installation in a plant)

Does not support abrupt variations in flow or in the concentration of effluents.

8) Cost

Creation: rather high

Maintenance: low technical and energy costs. The main expense item in this type of facility is that of the wages of the qualified personnel in order to ensure the maintenance.

9) Where to obtain further information

Consult one of the following websites:

http://www.waternunc.com/fr/assain1.htm https://www.neatfx.fr/massif-filtrant

- Emplacement : Accueil > en > Wikiwater > Technical sheet > Sanitation and preservation > Treating effluents >
- Adresse de cet article : https://wikiwater.fr/a24-filtering-mass